306EMini Hydraulic Excavator





Engine

Weights

Engine Model Net Power Gross Power @ 2,000 rpm Cat® C2.6 (DI Turbo) 41.5 kW (55.6 hp) 43 kW (57.6 hp) Operating Weight

5795 kg

306E Features

Increased Performance

Lower fuel consumption and higher fuel efficiency keeps you working all day.

Standard/Power dual mode offers the choice of lower fuel consumption or superior productivity.

Smooth new intuitive flow sharing "High Definition Hydraulic" system provides the level of control demanded in any application.

High Altitude and Cold Start Capability

306E is equipped with the new Cat C2.6 DI Turbo engine with altitude capability to 2500 m and cold start capacity as low as –15.7 degrees.

Stability

Conventional tail swing design with an extended counterweight provides excellent stability while maximizing lifting.

Maintenance

Superior serviceability with the counterweight positioned low at the back and two big side doors, making all the maintenance points extremely easy to touch from ground level.

Contents

Performance	4
Undercarriage	5
Operator Comfort	6
Engine	7
Engine and Serviceability	8
Specifications	10
Standard Equipment	13
Optional Equipment	13
Notes	14





The new Cat 306E Mini Hydraulic Excavator has been designed and built by Caterpillar to deliver exceptional superior performance, productivity, controllability and reliability at lower operating cost. The extremely fast, smooth and responsive hydraulic movement offers greater job accuracy and efficiency. The standard tail swing design incorporates a counterweight that extends further back on the machine to maximize the machine stability for lifting and digging. The 306E sets the standard for conventional tail swing excavators in the six-ton size class.

Performance

Powerful digging combined with smooth control.



Hydraulics

Smooth responsive hydraulics give the level of control demanded by the customer in any application, from fine grading and dozing to backfilling.

Powerful bucket and stick digging forces combined with fast cycle times result in world class productivity and performance.

Manual two speed function improves job site maneuverability with precise control by balancing travel speed with the torque needed for turning and traveling on inclines. Dozer blade float function enables easy ground leveling for landscaping and finish grade applications as well as more efficient job site clean-up.

Stick and Boom

The front structure is designed to provide maximum digging capability using high tensile strength steel.

All pins used in the front linkages have thick chrome plating to prevent pin galling and squealing for long pin and stick life. The diameter of each pin is made as large as possible to smoothly distribute the shear and side loads associated with the stick during tough digging jobs. The pin and low maintenance bushing arrangement reduces pin friction, extending the greasing interval.



Lift Capacity

The new Cat E Series has industry leading lift capacity matched with outstanding stability. This provides the control required to meet the diverse and continually changing needs of the customer.

Steel Track

Caterpillar designed undercarriage is built for stability and durability. A 400 mm triple grouser track is standard. Lower profiled undercarriage provides better stability and lifting capability. Travel motors with two-speed capability and strong track drives provide high gradeability and turnability for various ground conditions. Split master link and sealed track rollers reduce owning and operating costs. Steel tracks provide optimum stability when lifting over the side.



Undercarriage

Excellent stability.




Dozer with Float Function

The dozer function is pilot controlled from inside the cab, providing smooth, proportional operation. The dozer float function is enabled by pushing the lever fully forward into the decent position. Site clean up and backfilling is easier as the operator does not have to adjust the blade height during travel.

Operator Comfort

Simple, easy operation allows the operator to focus on production.





Operator Station

The redesigned operator environment provides the operator with a larger cab and more ingress and egress room. An intuitive cab layout with ergonomic joysticks.

Ease of Operation

Low effort, ergonomically designed pilot hydraulic levers provide full controllability. Maximum travel speed can be selected by the easily accessible foot switch on the cab floor. The integrated monitor reports vehicle information accurately.

Quiet and Comfortable Operator Station

The spacious cab provides a comfortable working environment for the operator.

- Low operator and spectator sound levels
- Cab includes heater and air conditioner for maximum comfort in a range of climatic conditions
- Fully adjustable, reclining fabric suspension seat with headrest for greater comfort
- Flat floor allows easy sweep out

Excellent Visibility

The 306E features excellent visibility to the work tool and machine surroundings.

- · Assisted front window opens easily
- Removable lower front window
- Front window wiper and washer for a clear view
- Dozer blade is visible from all swing angles for maximum convenience

Power Mode Switch

Standard/Power dual mode offers the choice of lower fuel consumption or superior productivity by an easy single touch.





Engine Clean, quiet, and efficient.

Powerful (Efficient DI Turbocharged) Engine and Load Sensing Hydraulics

The new Cat C2.6 Tier 2 efficient 41.5 kW (55.6 hp) engine is matched with a load sensing hydraulic system to provide excellent digging performance and smooth control. Low noise and vibration levels deliver comfortable operation with high altitude capability to 2500 m.

Lower Fuel Consumption

Standard/Power dual mode offers customers the choice to have lower fuel consumption or superior productivity.

One Side Maintenance

The Cat C2.6 engine offers superior maintenance convenience with its large steel rear door and two big side doors for easy access to all major components and service points.



Customer Support – Unmatched Support Makes the Difference

Your Cat dealer is ready to assist you with your purchase decision and everything after.

- Financing packages are flexible to meet your needs
- Unmatched parts availability keeps you working
- Make comparisons of machines, with estimates of component life, preventative maintenance and cost of production
- For more information on Cat products, dealer services and industry solutions, visit www.cat.com



Excellent Service Access and "One Side Maintenance" Engine

Fast, easy service with extended service intervals, convenient filter access and user-friendly electronic diagnostics increases productivity and reduces maintenance costs:

- Large steel rear door and two big side doors for easy access to all major components and service points
- The main hydraulic valve and lines are also easily reached through a removable floor plate and side panels
- All grease fittings can be easily reached
- Daily checks and regular service maintenance points accessible from ground level
- Radial seal air filter provides easier maintenance
- Efficient, large fuel filter and water separator with valve for easier maintenance
- Maintenance free Cat batteries are standard
- Low maintenance bushings extend greasing intervals to 500 hours on blade and front linkage joints
- The machine has durable steel body panels all around, offering good resistance to impact damage and helping to maintain the machine's appearance and value
- $S \cdot O \cdot S^{SM}$ oil sampling valve allows easy sampling of the hydraulic fluid for preventative maintenance





306E Mini Hydraulic Excavator Specifications

Engine	
Engine Model	Cat C2.6 (DI Turbo)
Net Power	41.5 kW (55.6 hp)
Gross Power @ 2,000 rpm	43 kW (57.6 hp)
Bore	87 mm
Stroke	110 mm
Displacement	2615 cm ³

- Meets U.S. EPA Interim Tier 2 emission requirements.
- Net power rating per ISO 9249 and SAE J1349.

Weights	
Operating Weight	5795 kg

• Weight with cab, 3 m boom, 1.58 m stick, 0.22 m³ bucket (766 mm width) and 400 mm shoes.

Hydraulic System		
Digging Forces – Stick (standard)	26 kN	
Digging Force – Bucket	40 kN	
Main System – Maximum Flow	140 L/min	
Maximum Pressure –Implements	24 500 kPa	

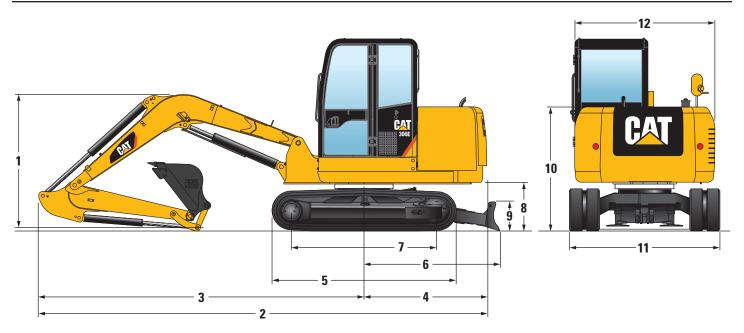
Swing System	
Machine Swing Speed	10.3 rpm
Swing Torque	14.2 kN·m

Blade	
Width	1950 mm
Height	360 mm
Service Refill Capacities	
Cooling System	15.5 L
Engine Oil	11.2 L
Fuel Tank	135 L
Hydraulic Tank	87 L
Hydraulic System	85 L
Drive	
Travel Speed	2.8/4.8 km/h
Maximum Drawbar Pull	48.2 kN
Track	
Track Shoe Width (standard)	400 mm
Track Length	2500 mm
Number of Shoes (each side)	38
Number of Track Rollers (each side)	5

• Track shoe has four holes for pad shoe adoption.

Number of Carrier Rollers (each side)

Dimensions

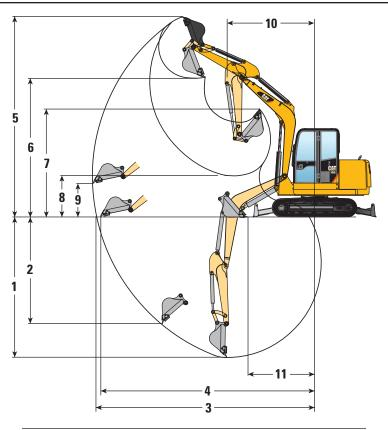


Standard Stick	
1	1810 mm (to the ground)
2	5990 mm
3	4300 mm
4	1690 mm
5	2420 mm
6	1820 mm
7	1900 mm
8	630 mm
9	360 mm
10	1650 mm
11	1950 mm
12	1850 mm

Note: All working dimensions are with OSJ bucket. Without shoe lug.

306E Mini Hydraulic Excavator Specifications

Working Range



Standard Stick		
1	3800 mm	
2	2180 mm	
3	6140 mm	
4	6010 mm	
5	5530 mm	
6	3960 mm	
7	3050 mm	
8	1450 mm	
9	1150 mm	
10	2470 mm	
11	2080 mm	

306E Standard Equipment

Standard Equipment

Standard equipment may vary. Consult your Cat dealer for details.

- One piece boom
- Standard stick 1.58 m
- 766 mm width, 0.22 m³ capacity bucket with five tips
- Bucket side cutters
- · Radial seal air filter
- Water separator in fuel line
- Two speed travel
- Air conditioner
- Light, storage box mounted (one)
- Cat one key security system
- Door locks and cap locks

- Signaling/warning horn
- Boom drift reducing valve
- Automatic swing parking brake
- Counterweight, 510 kg
- Cat maintenance free battery
- · Openable front windshield
- Windshield wiper and washer
- · Removable lower windshield
- Interior lighting
- Cup holder
- Storage pocket
- Ashtray

- AM/FM radio
- Two stereo speakers and antenna
- · Washable floor mat
- Working hour meter
- Fabric suspension high back seat
- Seat belt, 50 mm width
- Blade with floating position
- Towing eye on base frame
- Shoes, 400 mm triple grouser track shoe with holes (for rubber pad fit)
- Accumulator
- · GPS ready

306E Optional Equipment

Optional Equipment

Optional equipment may vary. Consult your Cat dealer for details.

- · Cab mounted light
- Rearview mirror
- Auxiliary hydraulic lines

- Heavy duty swivel guard
- Quick coupler (manual)
- Engine oil eco-drain valve
- Water jacket
- Shoes, 400 mm triple grouser track shoe with rubber pad

Notes

For more complete information on Cat products, dealer services, and industry solutions, visit us on the web at **www.cat.com**

© 2013 Caterpillar Inc. All rights reserved

Materials and specifications are subject to change without notice. Featured machines in photos may include additional equipment. See your Cat dealer for available options.

CAT, CATERPILLAR, SAFETY.CAT.COM, their respective logos, "Caterpillar Yellow" and the "Power Edge" trade dress, as well as corporate and product identity used herein, are trademarks of Caterpillar and may not be used without permission.

AEHQ7066-01 (07-2013) Replaces AEHQ7066 (GN1)

